Panasonic

SPEC FILE

Product Number : PT-LW373

Product Name :

LCD Projectors

As of October 2016. Specifications and appearance are subject to change without notice.

Specifications

Main unit						
Power supply		AC100–240V 3.5A 50/60 Hz				
Power consumption		300W				
		6W when Standby mode set to Normal,				
		0.5W when Standby mode set to Eco*1				
LCD panel	Panel size	15.0 mm (0.59 inches) diagonal (16:10 aspect ratio)				
	Display method	Transparent LCD panel (× 3, R/G/B) Active matrix method				
	Drive method					
	Pixels	1,024,000 (1,280 × 800) × 3, total of 3,072,000 pixels				
	Pixel configuration	Stripe				
Lens		Manual zoom (1.2×), manual focus F 1.6-1.76, f 19.16-23.02 mm				
Throw ratio		1.48–1.78:1				
Lamp	t Cycle	230 W UHM lamp				
		Normal: 5,000hrs / Eco1: 6,000hrs / Eco2: 10,000hrs				
Colors		30-300 inches (0.76-7.62 m) diagonally, 16:10 aspect ratio Full color (16,777,216 colors)				
Brightness*3		3,600 lumens (lamp power: normal)				
Center-to-corner uniformi	tv/*3	80%				
Contrast*3	L y	16,000:1 (all white/all black, Image mode:Dynamic,				
oonnust		Lamp control: Normal, Iris: On)				
Resolution		1,280 \times 800 pixels (Input signals that exceed this resolution will be				
		converted to 1,280 × 800 pixels.)				
Optical axis shift		13:1(fixed)				
Keystone correction range	e	Vertical: ±30°, horizontal: ±15°				
Installation		Ceiling/floor, front/rear (menu selection)				
Built-in speaker	Output power	10 W (monaural) × 1				
Terminals	HDMI IN	HDMI 19-pin × 1, HDCP and Deep Color compatible				
		Audio signal: linear PCM				
		(sampling frequencies: 48 kHz, 44.1 kHz, 32 kHz)				
	COMPUTER (RGB) 1 IN	D-sub HD 15-pin (female) × 1				
	R, G, B	R, G, B: 0.7 Vp-p, 75 ohms;				
		HD/VD, SYNC: high impedance, TTL (positive/negative automatic)				
	Y, Рв (Св), Рг (Сг)	Y: 1.0 Vp-p (including sync signal), 75 ohms				
		Рв (Св), Pr (Сr): 0.7 Vp-p, 75 ohms				
	S-VIDEO	Y: 1.0 Vp-p; C: 0.286 Vp-p, 75 ohms NOTE: D-Sub -S video conversion cable (ET-ADSV) is required.				
	COMPUTER (RGB) 2 IN	D-sub HD 15-pin (female) \times 1				
	R, G, B	R, G, B: 0.7 Vp-p, 75 ohms;				
	н, G , D	HD/VD, SYNC: TTL (positive/negative automatic)				
	MONITOR OUT	D-sub HD 15-pin (female) \times 1				
	R, G, B	R, G, B: 0.7 Vp-p, 75 ohms;				
	., ., _	HD/VD, SYNC: TTL (positive/negative polarity compatible)				
	VIDEO IN	Pin jack × 1, 1.0 Vp-p, 75 ohms				
	AUDIO IN 1	M3 (L, R) × 1, 0.5 Vrms				
	AUDIO IN 2	Pin jack \times 2 (L, R x 1), 0.5 Vrms				
	AUDIO OUT	M3 (L, R) \times 1 (monitor out: 0-2.0 Vrms, variable)				
	SERIAL IN	D-sub 9-pin (female) × 1, for external control (RS-232C compliant)				
	LAN	RJ-45 × 1, for network connection, compliant with PJLink™,				
		100Base-TX/10Base-T				
	USB	USB A (type A) connector × 1,				
		for Memory Viewer/Wireless Module (Out put 5V MAX 500mA)				
		USB B (type B) connector × 1, for USB Display				

As of October 2016 SFL16M048

PT-**LW373**

SPEC FILE

LCD Projectors

Power cord length Cabinet materials Dimensions (W \times H \times D)

Weight^{*5} Operation noise^{*3}

Operating temperature

Operating humidity

Remote control unit

Power supply Operation range*6

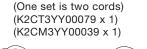
Dimensions (W \times H \times D) Weight

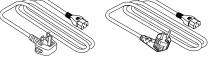
Supplied accessories

Optional accessories

Ceiling Mount Bracket Ceiling Mount Bracket Projector Mount Bracket D-SUB - S-Video conversion cable Replacement Lamp Unit Replacement Filter Unit Wireless Module

Power cord





(U Model only x 1) (K2CG3YY00184)

ET-PKL420B

ET-ADSV

ET-LAL500

ET-RFL300

ET-WML100

1.8 m (5 ft 11 in)

Approx. 2.9 kg (6.4 lbs)

5°C-40°C (41°F-104°F)

5°C-35°C (41°F-95°F)

5°C-30°C (41°F-86°F)

signal receptor

20%-80% (no condensation)

3 V DC (R03/LR03/AAA type battery × 2)

Approx. 63 g (2.22 oz) (including batteries)

Wireless remote control unit (x 1)

ET-PKL100H (for high ceilings)

ET-PKL100S (for low ceilings)

Control Software) (× 1)

28 dB (Lamp power: Eco2)

(13-3/16 × 3-25/32*4 × 9-29/32 inches)

37 dB (Lamp power: Normal), 33 dB (Lamp power: Eco1)

[at 1,400 m to 2,700 m (4,593 ft. to 8,858 ft.);[High land]:[on 1]

[at 2,700 m to 3,000 m (8,858 ft. to 9,843 ft.);[High land]:[on 2]

Approx. 5 m (16 ft 5 in) when operated from directly in front of the

 $44 \times 105 \times 20.5$ mm (1-23/32 × 4-1/8 × 13/16 inches)

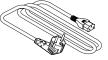
Power cord (Number and size of cords depends on region)

Batteries for remote control (R03/LR03/AAA type \times 2) Computer signal cable[VGA cable] 1.5 m [4 ft 11 in] (\times 1) Software CD-ROM (Instruction Manual, Multi Monitoring and

[at less than 1,400 m (4,593 ft.) ;[High land]:[off]

Molded plastic $335 \times 96^{*4} \times 252 \text{ mm}$

(K Model only x 1) (K2CM3YY00039)



(D Model only x 1) (K2CZ3YY00061)

Weights and dimensions shown are approximate. Specifications subject to change without notice.

- *1 When the Standby mode is set to Eco, network functions such as power on over the LAN network will not operate. Also, only certain commands can be received for external control using the serial terminal.
- *2 Usage environment affects the duration of filter.
- *3 Measurement, measuring conditions, and method of notation all comply with ISO 21118 international standards.
- *4 With legs at shortest position.
- *5 Average value. May differ depending on models.
- *6 Operation range differs depending on environments.

As of October 2016



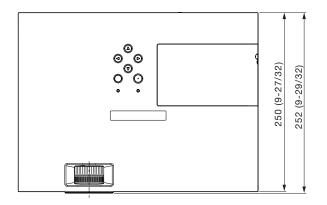


Spec File

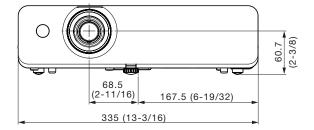
LCD Projectors

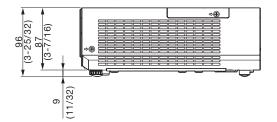
PT-**LW373**

Dimensions

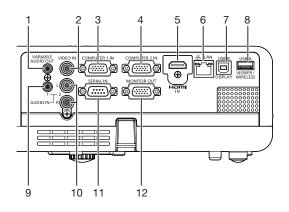


unit : mm (inch) NOTE: This illustration is not drawn to scale.



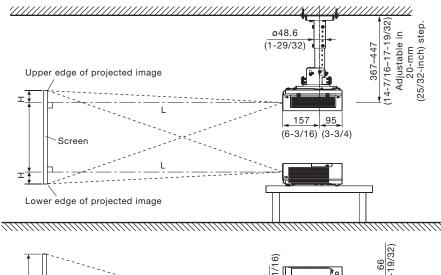


Terminals



- 1 Audio output
- 2 Video input
- 3 Computer 1 input
- 4 Computer 2 input
- 5 HDMI input
- 6 LAN connector
- 7 USB B connector
- 8 USB A connector
- 9 Audio input 1
- 10 Audio input 2
- 11 Serial input
- 12 Monitor output

Standard setting-up position



NOTE:

Illustrations show the projector installed using optional Ceiling Mount Bracket ET-PKL100H and Projector Mount Bracket ET-PKL420B. This illustration is not drawn to scale.

PT-LW37

(2-19/32 68.5 (2-11/16) -3/16) 132 66 19/32) Screen 71 71 (2-25/32) (2-25/32) 142 (5-19/32)

unit : mm (inch)

Caution:

- All construction work should be done by a qualified technician.
- When mounting to the ceiling, use the special mounting bracket. To prevent the projector from swaying or dropping, attach the wire that is included with Projector Mount Bracket between the Projector Mount Bracket and the ceiling.

Projection distance for 16:10 aspect ratio screen

Projection distance	e for 16:10 asp	ect ratio screen	unit: meters (feet)
Projection size	Projection	distance [L]	Height from the edge of screen
[diagonal]	Min [wide]	Max [telephoto]	to center of lens [H]
0.76 m / 30″	0.9 (3.1)	1.1 (3.7)	0.027 (0.088)
1.02 m / 40"	1.3 (4.1)	1.5 (5.0)	0.036 (0.119)
1.27 m / 50″	1.6 (5.2)	1.9 (6.3)	0.046 (0.149)
1.52 m / 60″	1.9 (6.3)	2.3 (7.5)	0.055 (0.180)
1.78 m / 70″	2.2 (7.3)	2.7 (8.8)	0.063 (0.207)
2.03 m / 80″	2.6 (8.4)	3.1 (10.1)	0.072 (0.238)
2.29 m / 90"	2.9 (9.4)	3.5 (11.4)	0.082 (0.268)
2.54 m / 100"	3.2 (10.5)	3.8 (12.6)	0.091 (0.299)
3.05 m / 120"	3.8 (12.6)	4.6 (15.2)	0.109 (0.357)
3.81 m / 150″	4.8 (15.8)	5.8 (19.0)	0.137 (0.448)
5.08 m / 200″	6.4 (21.1)	7.7 (25.3)	0.181 (0.594)
6.35 m / 250″	8.0 (26.4)	9.7 (31.7)	0.227 (0.743)
7.62 m / 300"	9.6 (31.6)	11.6 (38.0)	0.272 (0.892)

NOTE:

• The value for L (distance to screen) varies slightly depending on the zoom lens characteristics.

• At the shortest projection distance, the zoom lens characteristics may cause slight image distortion.

Projection distance for 16:9 aspect ratio screen

Ducto ettern star	Ducientien	distance [1]			
Projection size	Projection	distance [L]	Height from the edge of screer		
[diagonal]	Min [wide]	Max [telephoto]	to center of lens [H]		
0.76 m / 30″	1.0 (3.2)	1.2 (3.8)	0.008 (0.026)		
1.02 m / 40″	1.3 (4.3)	1.6 (5.1)	0.011 (0.035)		
1.27 m / 50″	1.6 (5.4)	2.0 (6.4)	0.014 (0.045)		
1.52 m / 60″	2.0 (6.4)	2.4 (7.8)	0.017 (0.055)		
1.78 m / 70″	2.3 (7.5)	2.8 (9.1)	0.019 (0.062)		
2.03 m / 80″	2.6 (8.6)	3.2 (10.4)	0.022 (0.071)		
2.29 m / 90″	3.0 (9.7)	3.6 (11.7)	0.025 (0.080)		
2.54 m / 100"	3.3 (10.8)	4.0 (13.0)	0.028 (0.090)		
3.05 m / 120"	4.0 (13.0)	4.8 (15.6)	0.033 (0.107)		
3.81 m / 150″	4.9 (16.2)	5.9 (19.5)	0.041 (0.135)		
5.08 m / 200″	6.6 (21.7)	7.9 (26.0)	0.054 (0.177)		
6.35 m / 250″	8.3 (27.1)	9.9 (32.6)	0.068 (0.222)		
7.62 m / 300″	9.9 (32.5)	11.9 (39.1)	0.082 (0.267)		

NOTE:

• The value for L (distance to screen) varies slightly depending on the zoom lens characteristics.

• At the shortest projection distance, the zoom lens characteristics may cause slight image distortion.

Projection distance for 4:3 aspect ratio screen

Projection size Projection distance [L] Height from the edge of screen [diagonal] Min [wide] Max [telephoto] to center of lens [H] 0.76 m / 30″ (3.5) 1.3 (4.2)0.065 (0.214) 1.1 1.02 m / 40″ 1.4 (4.7)1.7 (5.7)0.087 (0.286)1.27 m / 50″ 1.8 (5.9)2.2 (7.1)0.109 (0.357) 1.52 m / 60″ 2.2 (7.1)2.6 (8.5)0.131 (0.429)70″ $1.78 \ m$ / 2.5 3.0 (10.0) 0.152 (8.3) (0.500)2.9 2.03 m / 80″ (9.5) 3.5 (11.4)0.174 (0.571)2.29 m / 90″ 3.3 (10.7)3.9 (12.9)0.196 (0.643)2.54 m / 100" 3.6 4.4 (14.3)0.218 (0.714) (11.9)3.05 m / 120" 4.4 (14.3)5.2 (17.2)0.261 (0.857) 3.81 m / 150" 5.4 (17.9) 6.6 (21.5) 0.327 (1.071) 5.08 m / 200" 7.3 (23.9)8.7 (28.7)0.435 (1.429) 6.35 m / 250" 9.1 (29.9) 10.9 (35.9) 0.544 (1.786) 7.62 m / 300" 10.9 0.653 (2.143) (35.8) 13.1 (43.1)

NOTE:

• The value for L (distance to screen) varies slightly depending on the zoom lens characteristics.

• At the shortest projection distance, the zoom lens characteristics may cause slight image distortion.

unit: meters (feet)

PT-LW37

SPEC FILE

LCD Projectors

PT-**LW373**

Calculation of the projection distance

For a screen size different from the above, use the equation below to calculate the projection distance.

Aspect ratio 16:10 minimum L (m) = (diagonal screen size in inches) \times 0.0322 - 0.0250 maximum L (m) = (diagonal screen size in inches) \times 0.0387 - 0.0250 Aspect ratio 16:9 minimum L (m) = (diagonal screen size in inches) \times 0.0331 - 0.0250 maximum L (m) = (diagonal screen size in inches) \times 0.0398 - 0.0250 Aspect ratio 4:3 minimum L (m) = (diagonal screen size in inches) \times 0.0365 - 0.0250 maximum L (m) = (diagonal screen size in inches) \times 0.0438 - 0.0250

NOTE:

Distances calculated with the above equations will include a slight error.

Installable angle

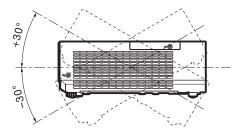
Install the projector at an angle within the range shown below.

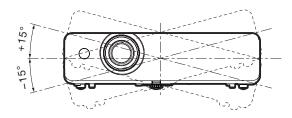
• Vertical direction

The projector may be installed at a vertical angle of 30° .

• Horizontal direction

The projector may be installed at a horizontal angle of 15° .





SPEC FILE

LCD Projectors

List of compatible signals

The signals that can be input to this projector are shown in the table below. Horizontal scanning frequencies of 15 kHz to 91 kHz, vertical scanning frequencies of 24 Hz to 85 Hz, and a dot clock of 162 MHz maximum can be input.

NOTE:	The native resolution of this projector is 1,280 × 800 pixels. If the display resolution of the input signal is different from the
	native resolution, image compression or expansion will be used to convert the input signal to a level within the native resolution.

PT-LW373

Display mode	Display	Scanning free	quency	Dot clock	Format
	resolution (dots)* ¹	H (kHz)	V (Hz)	frequency (MHz)	
NTSC/NTSC4.43/PAL60/PAL-	M 720 × 480i	15.7	59.9	-	S-VIDEO/VIDEO
PAL/PAL-N/SECAM	720 × 576i	15.6	50.0	-	-
480i(525i)	720 × 480i	15.7	59.9	13.5	YCBCR/RGB
576i(625i)	720 × 576i	15.6	50.0	13.5	-
480i(525i)	720(1440) × 480i*2	15.7	59.9	27.0	HDMI
576i(625i)	720(1440) × 576i*2	15.6	50.0	27.0	-
480p(525p)	720 × 483	31.5	59.9	27.0	HDMI/
576p(625p)	720 × 576	31.3	50.0	27.0	YPBPR(YCBCR)/RGI
720(750)/60p	1280 × 720	45.0	60.0	74.3	
720(750)/50p		37.5	50.0	74.3	-
1080(1125)/60i	1920 × 1080i	33.8	60.0	74.3	-
1080(1125)/50i		28.1	50.0	74.3	-
1080(1125)/24p	1920 × 1080	27.0	24.0	74.3	-
1080(1125)/24sF	1920 × 1080i	27.0	48.0	74.3	-
1080(1125)/25p	1920 × 1080	28.1	25.0	74.3	-
1080(1125)/30p		33.8	30.0	74.3	•
1080(1125)/60p		67.5	60.0	148.5	•
1080(1125)/50p		56.3	50.0	148.5	-
VGA	640 × 480	31.5	59.9	25.2	HDMI/RGB
		35.0	66.7	30.2	-
		37.9	72.8	31.5	-
		37.5	75.0	31.5	-
		43.3	85.0	36.0	-
SVGA	800 × 600	35.2	56.3	36.0	
		37.9	60.3	40.0	
		48.1	72.2	50.0	
		46.9	75.0	49.5	
		53.7	85.1	56.3	
MAC16	832 × 624	49.7	74.6	57.3	•
XGA	1024 × 768	48.4	60.0	65.0	•
		56.5	70.1	75.0	-
		60.0	75.0	78.8	
		68.7	85.0	94.5	
1152 x 864	1152 × 864	67.5	75.0	108.0	
MAC21	1152 × 870	68.7	75.1	100.0	-
1280 × 720	1280 × 720	37.1	49.8	60.5	
		44.8	59.9	74.5	•

*1 The "i" appearing after the resolution indicates an interlaced signal.

*2 Only compatible with dot clock frequency of 27 MHz (pixel repetition signal)

PT-LW373

Display mode	Display	Scanning fre	quency	Dot clock	Format
	resolution	H	V	frequency	
	(dots)*1	(kHz)	(Hz)	(MHz)	
1280 × 768	1280 × 768	47.8	59.9	79.5	HDMI/RGB
	_	60.3	74.9	102.3	
		68.6	84.8	117.5	
1280 × 800	1280 × 800	41.3	50.0	68.0	
		49.7	59.8	83.5	
		62.8	74.9	106.5	
		71.6	84.9	122.5	
1280 × 960	1280 × 960	60.0	60.0	108.0	
SXGA	1280 × 1024	64.0	60.0	108.0	
	_	80.0	75.0	135.0	
	_	91.1	85.0	157.5	
1366 × 768	1366 × 768	39.6	49.9	69.0	
	-	47.7	59.8	85.5	
1400 × 1050	1400 × 1050	65.3	60.0	121.8	
	-	82.3	74.9	156.0	
1440 × 900	1440 × 900	55.9	59.9	106.5	
1600 × 900	1600 × 900	55.9	60.0	119.0	
	1600 × 900*2	60.0	60.0	108.0	
UXGA	1600 × 1200	75.0	60.0	162.0	
1680 × 1050	1680 × 1050	65.3	60.0	146.3	
1920 × 1080	1920 × 1080*2	66.6	59.9	138.5	
WUXGA	1920 × 1200*2	74.0	60.0	154.0	

*1 The "i" appearing after the resolution indicates an interlaced signal.

*2 VESA CVT-RB (Reduced Blanking)-compliant.

Weights and dimensions shown are approximate. Specifications and appearance are subject to change without notice. Product availability differs depending on region and country. This product may be subject to export control regulations.

HDMI, the HDMI logo and High-Definition Multimedia Interface are trademarks or registered trademarks of HDMI Licensing LLC in the United States and other countries.

PJLink is a registered trademark, or a trademark application has been filed, in Japan, the United States, and other countries and regions. All other trademarks are the property of their respective trademark owners.

As of October 2016

